


Elevator Design Catalog (AP Products)
Design lines, colors and materials






Your choice of design — Enjoy the possibility of creating your own car interior design. We offer unparalleled flexibility and help you to find the ideal fit for functional, sophisticated and innovative interior architecture concepts. Bring your style to life.



Schindler 1000

Four design lines Infinite possibilities

Create the look and feel you like. Combine colors, materials, lighting, mirrors, handrails and fixtures to achieve the ambiance that fits your building. Choose from one of our interior design lines or design an individual car that fits your needs.



Schindler 3000

Schindler 5000



Navona

Functional and durable

Clarity and comfort in your car with this robust design line. Fresh colors, durable accessories, and the option of five different floors make Navona an excellent choice for residential applications. Stainless steel option for rear and side walls.








Navona

Functional and durable









Navona

Lighting: Round Spots Ceiling: Painted White Aluminum Walls: Painted San Marino Blue

Car operating panel: Linea 100 Surface Mounted Half Height

Skirting: Flush

Floor: Artificial Granite Grey





Times Square Modern and versatile

Determine your contemporary look. Choose from warm or cool colors to create a fresh look or combine the options to enhance contrast for more depth. Select glass doors and walls for transparency. Use a bare car option to create your style and taste. Times Square adds distinctive features to any public, commercial or residential building.









Multicolor options

Play with fresh and vibrant colors. Choose from a range of warm and cold colors that look great on their own, but also stunning when combined.

Laminate and stainless steel


Create a different ambiance by selecting different materials. For a fresh look and feel, choose from colorful laminates. Stainless steel gives a more clean and modern look. Combine both materials for more individuality.

Glass walls and doors

Add panorama to your elevator. Select glass panels for side walls or rear wall, or both for complete transparency.

Times Square

Let color speak your language.



Times Square

Lighting: Curve Ceiling: Stainless Steel Hairline Walls: Painted Laminate Mascara Red Car operating panel: Linea 120 surface mounted half height Skirting: Flush

Floor: Artificial Granite Black





Park Avenue Sophisticated and elegant

A touch of class. Back-painted glass walls or wood laminate for a rich, contemporary mode. Or a luxury feel with gold or silver shimmer on metallic glass collection and bronze or satinated grey on stainless steel. Matched lighting completes Park Avenue's elegance.









Back painted glass

By putting color behind glass, you create a high gloss and vibrant effect that adds a pleasant ambiance to your car. In order to make the back painted glass walls perfectly fit the overall appearance of the building, you can either choose from pre-selected colors or optionally specify any NCS (Natural Color System) color.

Wave

The optional "wave", a rounded design element that beautifully merges ceiling and rear wall, provides the car with unique elegance.

Illuminated handrails and skirting


Highlight your car with illuminated handrails and skirting for a special effect and a lasting impression.

Glass walls and doors

Select transparent glass panels for side walls or rear wall, or both to add marvelous panorama to your elevator.

Park Avenue

From contemporary to elegant.



Walls		Laminate				Laminate
	Laminate Oxford Blue	Petersburg Amber	Laminate Santorini White	Laminate Stockholm Grey	Laminate Toronto Titanium	Birmingham Antracite
	Laminate Kashmir Blue	Laminate Arosa Wood	Laminate Vancouver Wood	Laminate Slavonia Wood	Laminate Chicago Wood	Painted White Aluminum Back Framed Glass
	Back Painted Glass Stockholm Grey	! Back Painted Glass Toronto Titanium	! Back Painted Glass Helsinki Grey	! Back Painted Glass Leon Silver	Back Painted Glass Petersbug Amber	Back Painted Glass Shanghai Red
	Back Painted Glass Antigua Celestine	! Back Painted Glass Jodhpur Blue	Back Painted Glass Kashmir Blue	! Stainless Steel Berne 5WL	! Stainless Steel Brushed	! Stainless Steel Doha Gold
	Stainless Steel Hairline (Solid/ Back framed glass)	Stainless Steel Lausanne Linen (Solid/Back framed glass)	Stainless Steel Polished Mirror	! Stainless Steel Lugano Matt	Stainless Steel Zurich Dark Brushed	! Glass
Floor	Rubber Speckled	Rubber Speckled	Rubber Speckled	! Rubber Speckled	!	Rubber
	Black Artificial Granite Black	Rubber Speckled Anthracite Artificial Granite Brown	Light Grey Artificial Granite Grey	Sand Artificial Granite Sand	Rubber Grey ! Aluminum Checker Plates	Studded Grey




Sunset Boulevard Inspiring and bold

Aim high for passenger excitement in upmarket locations like hotels, clubs and restaurants. The combination of premium-quality materials, captivating patterns and splashy color gradients make this car a unique experience. Make your elevator your stage.









Digital print on satinated glass

Gorgeous and intense colors, emphasized through satin glass for more elegance. From atmospheric blue-red to warm gray-beige color gradients, this design allows you to create a fascinating ambiance and an unforgettable ride experience.


Illuminated handrails and skirting

Small details, big impact. Illuminated handrails and skirting give the car a unique final touch.

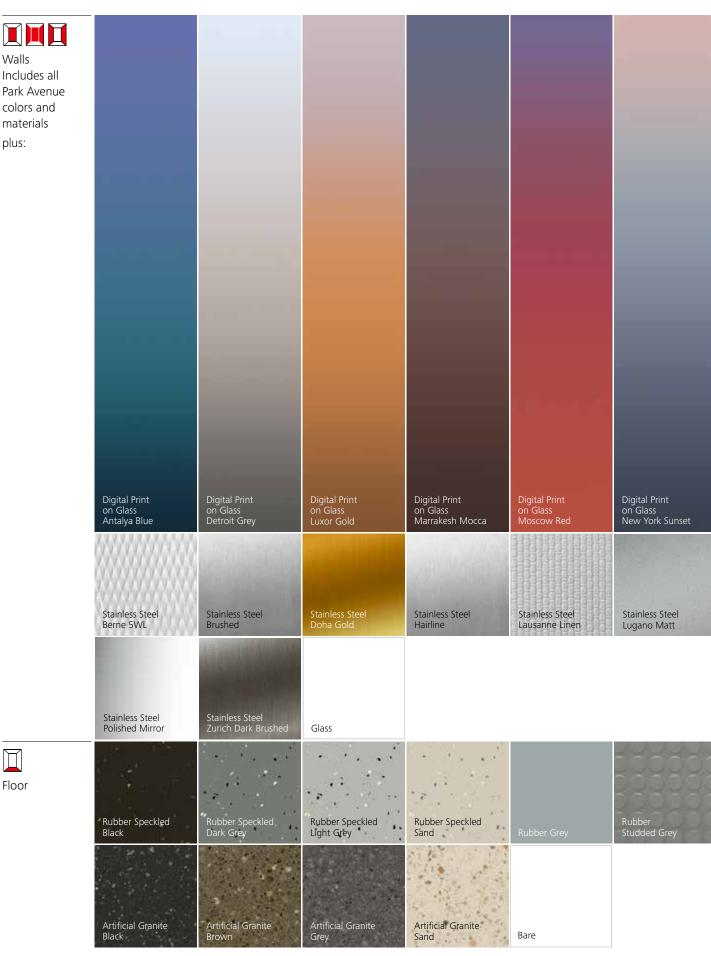
Glass walls and doors

Add panorama to your elevator. Select glass panels for side walls or rear wall, or both for complete transparency.

Sunset Boulevard From contemporary to elegant.



Car operating panel: Linea 300 flush mounted full height Skirting: Protruding Floor: Artificial Granite Black






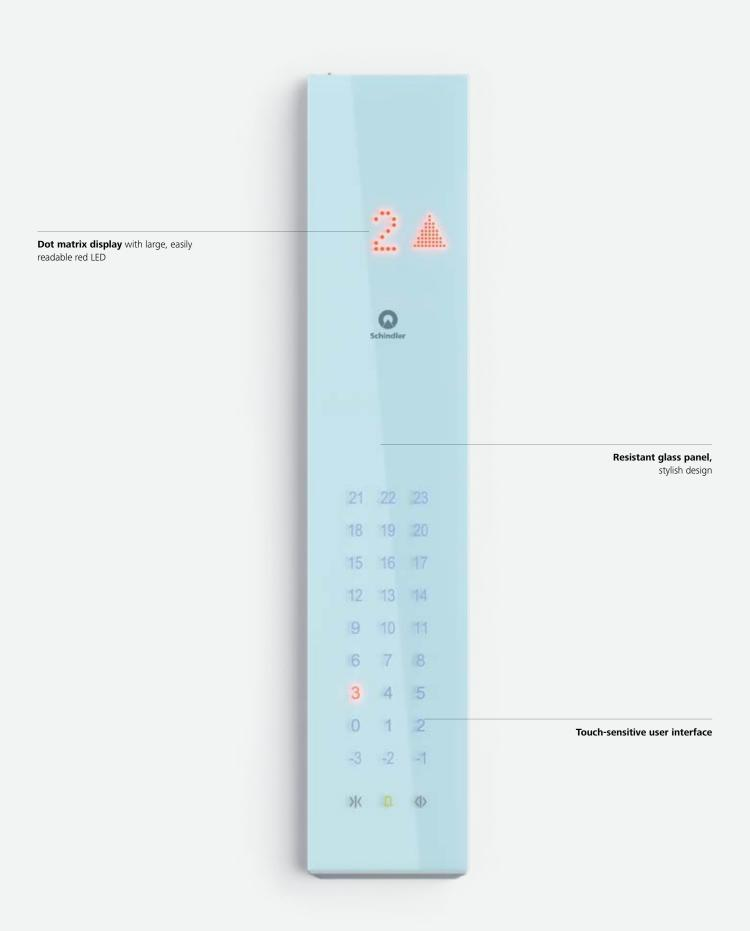


Fixtures Linea 100

Linea 100 offers functional design in stainless steel. The display is integrated in white glass, large, easily readable, and red LED dot matrix. Push buttons are clear with red call confirmation.







Fixtures Linea 120

The convenience of our typical user interface converted to a touch version. The stylish design is in resistant glass with light indication to signal all functions, and dot matrix displays with large, easily readable, red LEDs.








Fixtures Linea 300

An upmarket user interface to enhance your elevator's looks, with an intuitive, efficient design. The display is in black glass, with buttons positioned on elegant black stainless steel, or white glass display on typical stainless steel color finishing.

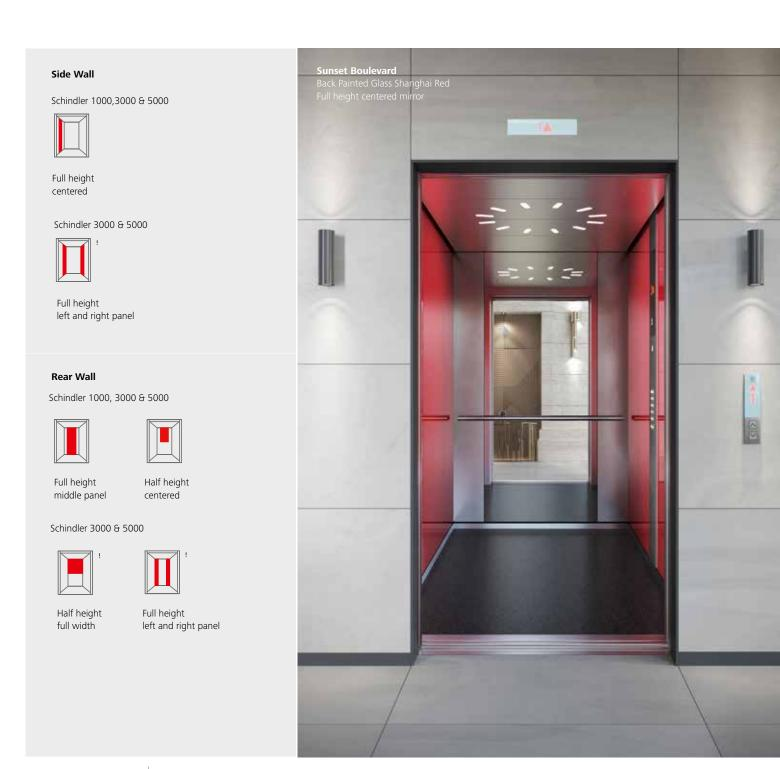




Mirrors


Ensuring optimal appearance

Mirrors heighten the sense of space, depth and comfort in elevators. Your elevator can be fitted with a full-height or half-height safetyglass mirror on the side or rear wall of the car.



Landing doors For a stylish entrance

How your elevator design blends into your building can enhance your tenants' response to the overall décor design. We offer a full range of colors to help you fulfill your building's full design potential.



Handrails

Free choice of shapes and finishes

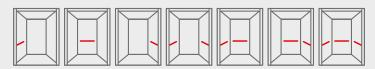
Handrails convey a feeling of security. Schindler stainless steel handrails are designed to blend with car interiors, shapes and textures, and can be mounted to the side and rear walls. Available in curved, straight, straight with curved ends, and revolving layouts.





Customize your handrails

Handrails convey a feeling of security. Our handrails are designed to blend with car interiors, shapes and textures.



The handrails can be mounted in different combinations of side and rear walls, either only one handrail piece on the rear or side walls, two handrail pieces on the side walls or handrails on three walls. They can be connected straight or revolving.

Choose the handrail shape you prefer:



Straight, straight with curved ends







Finishes:

01	Stainless Steel Brushed

Stainless Hairline

Stainless Steel Polished Mirror

Limited availability, depending on configuration

Bumper rails Preserving your car interior

Designed to protect your elevator car walls and prolong their sleek looks, Schindler's damage bumper rails are available in a variety of heights, and in stainless steel or PVC.






Choose from different heights depending on your requirements. Available in stainless steel or

Only Available for Schindler 3000& 5000

01	PVC Coated Black
02	Stainless Steel Brushed





Schindler Middle East and North Africa

For more information, please contact your local office



Jalal Schindler Lifts & Escalators Co. W.L.L.

P.O. Box 5963, Manama Tel. +973 17 714 242 Fax +973 17 717 191

Email: info.bh@schindler.com

Iraq & Jordan

Schindler for Elevators and Escalators L.L.C

Ruby 2 Building, Umm Al Sheif, Sheikh Zayed Road, P.o. Box 115117, Dubai

Tel. +971 4 376 0000 Fax +971 4 380 5502

Email: export.ae@schindler.com

Sultanate of Oman

Mass International Co. LLC P.O. Box 2204, PC-112, Ruwi

Tel. +968 244 87268 Tel. +968 244 87628 Fax +968 244 89708

Email: info@massinternational.om

Saudi Arabia

Schindler Olayan Elevator Co. Ltd. Kamal Adham H.Q. Bldg. Hail StreetALRuweis AL-Mabani Bldg. 2nd + 3rd Floors P.O. Box 1150. Jedda 2143 Tel. +9661 2 646 8600 Fax +9661 2 651 2948

Email: info.sa@schindler.com

Schindler Middle East & North Africa HQ

Ruby 2 Building, Umm Al Sheif, SheikhZayed Road, P.o. Box 115117 Dubai, United Arab Emirates Tel. +971 4 376 0000

Fax +971 4 380 5502

Email: info.mena@schindler.com

Egypt

Schindler Ltd.

1 Aly Rashed St., Star Capital 1, First Floor, P.O. Box 5079, Block 9, Salmiya, Kuwait City Stars Complex, Heliopolis, Cairo,

Egypt

Tel. +2 02 16 808 Tel. +2 02 248 01 939-42 Fax +2 02 248 01 998

Email: info.eg@schindler.com

Lebanon

Schindler Lebanon S.A.L. 2nd Floor, Hage Center Antelias Main Internal Road, Beirut Tel. +961 4 417 750 Fax +961 4 413 750 Email:info@lb.schindler.com

Palestine

International Elevators Group (IEG) P.O. Box 3816, Palestine Tel. +970 2 2403781 - 4 Fax +970 2 2403785 Email: info@ieg-ptal.com

United Arab Emirates

Schindler for Elevators and Escalators Ruby 2 Building, Umm Al Sheif, Sheikh Zayed Road, P.o. Box 115117, Dubai Tel. +971 4 376 0000

Fax +971 4 380 5502

Email: info.ae@schindler.com

Mass Tech for Elevators and Escalators

Tel. +965 9227 1000 Tel. +965 9227 2000 Fax +965 2574 7002 Email: info@masskw.com

Libya

Altagnia Alhadetha Co. P.O. Box 4184, Benghazi Tel. +218 61 2236332 Fax +218 61 2224642 Email: info@altagnia.com

Oatar

Al Doha Schindler Elevators & Escalators

WLL 272 Office Bldg, Wholesale Market

Abu Hamour Area P.O. Box 22127, Doha

Tel. +974 4 451 3801 Fax +974 4 451 3805

Email: info.qa@schindler.com



This publication is for general informational purposes only and we reserve the right at any time to alter the services, product design and specifications. No statement contained in this publication shall be construed as a warranty or condition, expressed or implied, as to any service or product, its specifications, its fitness for any particular purpose, merchantability, quality or shall be interpreted as a term or condition of any service or purchase agreement for the products or services contained in this publication. Minor differences between printed and actual colors may exist

Released: March 2023