


Schindler 3000 Plus Stylish, functional and flexible



Schindler modernization solutions Keeping passengers moving

We're using our globally renowned expertise to provide you with the very best elevator modernization solutions. Our Swiss-precision engineering and proven systems improve the reliability, safety, performance and aesthetics of your elevator – increasing your building's overall value.




Benefit from latest technologies

Our replacement elevators allow your passengers not only to enjoy noticeably smoother, quieter operation but also another level of passenger experience thanks to digitally enhanced mobility. Residents and tenants will appreciate the additional comfort and convenience your modernization brings to their life. Enjoy seamless mobility with no complaints.

Minimal downtime and disruption


Our global competencies and expertise make it sure to minimize building adaptations and optimize the installation process when replacing your elevator, setting new standards in the field. In fact, installing our replacement elevators requires up to 40% less time than a conventional replacement. That means that residents can look forward to minimum disturbance and downtime, and you can enjoy a professional and hassle-free process from ordering to handover.





Safety is a top priority at Schindler. Our new, modular-platform product range ensures improved safety for customers, visitors, residents and passengers. Our elevator systems meet the latest EU safety requirements and is EC type-certified according to the latest regulations (New Lifts Directive 2014/33/EU, European lifts standards EN 81-20/50, European standard EN 81-21 for new lifts in existing buildings, and optionally European standard EN 81-70 regarding accessibility to lifts for persons with disabilities).





Schindler 3000 Plus Stylish, functional and flexible

Schindler 3000 Plus is made to be flexible in every way and fits perfectly in your building. Tailored to multiple applications in any urban environment, it will give your building a new lease on life, increasing its value and functionality. Select from a full spectrum of styles, colors and options to find the best possible match for your building.

Schindler 3000 Plus is part of Schindler's new modularplatform replacement product range for residential and commercial buildings worldwide, from low-rise to mid-rise and from basic to sophisticated requirements.

Key figures

Capacity	320–1350 kg	
Travel height	Up to 70 m	
Stops	Max 24 stops	
Speed	1.0–1.75 m/s	
Drive system	Machine-room or machine-room-less, eco-friendly regenerative drive technology, frequency controlled	
Group size	Up to 6 cars	
Entrances	One- or two-sided	
Interior	3 interior design lines, fresh wall colors and wide range of fixtures, and bare car option	

Designed to fit – built to last

Engineered to Swiss standards for 24/7 operation and for a perfect fit.

Outstanding flexibility

G

The widest range of applications and maximum flexibility in car dimensions along with door sizes and position.

Future ready

Elevators designed to interface with nextgeneration technologies.

PORT Technology

Optionally, an integrated building security access solution with increased elevator efficiency and comfort.

Multiple design options

Three full-design lines to complement your building interior, or choose your own design.

Designed to fit – built to last Engineered to Swiss standards

A combination of pre-engineered components and flexibility right where it's needed ensures the best fit in existing buildings and provides smooth, quiet and economical operation. The latest technologies ensures excellent energy efficiency and minimal environment impact.



The latest technologies, greater comfort

Variable frequency drive systems deliver perfectly controlled power to traction machines and door drives, extending component lifetimes and increasing energy efficiency. Schindler Suspension Traction Media is light and long-lasting, enabling the use of smaller traction machines that reduce both energy consumption, noise and vibration levels in the car.



Developed for a perfect fit

Schindler 3000 Plus has been pre-engineered to fit in existing buildings. Flexible car dimensions optimize car size in the existing shaft, while the high variety of door types and millimeter-accurate positioning avoid the need for building work on landings. At the same time, variable shaft pit and head dimensions ensure easy adaptation and quick installation.



Innovative drive technology

Schindler 3000 Plus is equipped as standard with our innovative, regenerative drive technology. The system is designed to reduce travel energy by up to 30% compared to conventional technology.



Excellent ecological performance

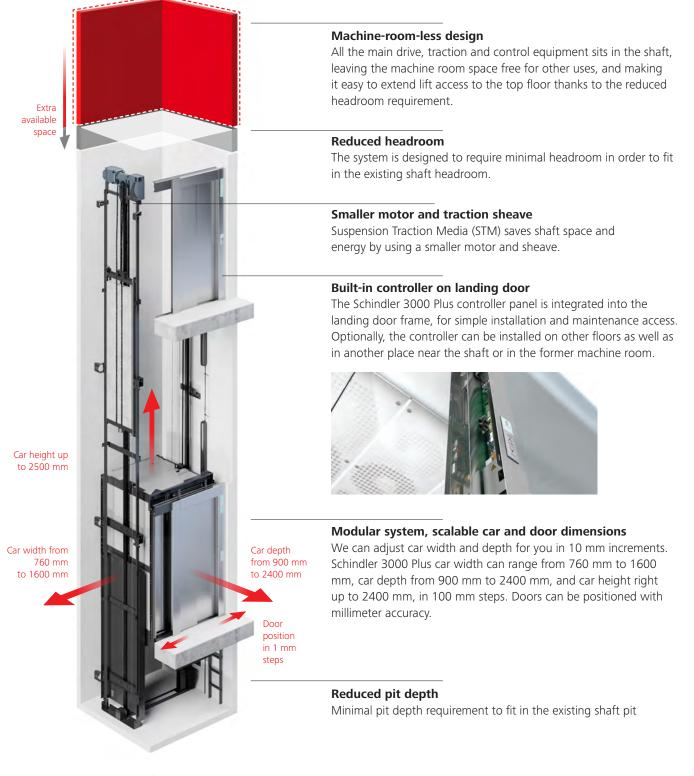
Improving energy efficiency is essential for reducing the environmental impact of elevators and the buildings they serve. Eco-friendly features such as regenerative drive, LED lighting and stand-by mode while parked are standard in all Schindler 3000 Plus elevators. This makes it possible to achieve the highest energy-efficiency rating, class A according to ISO 25745-2.*

*The classification always refers to a specific customer configuration. Usage pattern, load capacity, customer-specific options and site conditions influence the final rating.



Outstanding flexibility The best use of space

Schindler 3000 Plus has outstanding architectural flexibility for car, door and shaft dimensions. Less space taken up by components means more room and comfort for your passengers.



Flexible Door Dimensions Adaptable to any space

Avoiding changes to the landing walls and floor is very important when replacing an elevator. Schindler 3000 Plus offers a large variety of door types and layouts to fit the existing space perfectly, eliminating the need for modifications and resulting in easy installation.




Door types and dimensions

The door width is adjustable in 50mm increments from 600 mm to 1400 mm, and the height from 2000 mm to 2400 mm in 100 mm increments with a choice of telescopic (T2) or center-opening doors (C2, C4) for single or double entrance (through-loading). For specific cases a flat symmetric or asymmetric C4 panel door is also available.



Metal front

Metal extension fronts combined with the landing doors are also available to partially or fully cover the landing shaft front.



Frameless landing doors

As an alternative to standard box-framed landing doors, frameless doors (which reuse existing landing frames) are also available to preserve the existing finishing of your landing.

Future ready Designed for next-generation technologies

Benefit from our tools, solutions and latest innovations providing improved equipment reliability, uptime, safety and an all-new superior passenger experience. Our elevators are designed to use state-of-the-art technologies from planning to operation.



Innovation in installation

Schindler's new **INEX (Installation Excellence)** method not only reduces construction preparation and resources for our customers, but also improves safety and efficiency on site.



Smart operation – clarity and convenience

All our new elevators are fully enabled for Schindler Ahead – our digital portfolio for smart elevators. Designed on the principles of IoT (Internet of Things) and machine learning, it analyzes cloud-based data to deliver improved uptime, insights and convenience.

- Maximize uptime with Ahead Remote Monitoring

With digital connectivity, issues can be detected and addressed long before service is affected. This helps facilities take timely action to minimize or even avoid downtime. Schindler Ahead maximizes uptime thanks to instant, accurate insights.

– Real-time insights with Ahead ActionBoard

Ahead ActionBoard provides operational, performance and commercial information in real time, giving customers clear, instant oversight of their entire elevator and escalator portfolio.




Hygiene and safety in elevators


The new range of CleanMobility products help keep passengers healthy during their ride by limiting the number of people riding together, minimizing the physical interaction with the buttons and sanitizing the air and the surfaces in the elevator with solutions like the **Schindler UV CleanCar**, which uses UV-C ultraviolet light to destroy bacteria and viruses.



User experience on a next level

Inform, engage, entertain. Display engaging multimedia content for your passengers and generate new revenue streams through advertising. Turn your elevator into an infotainment and information hub with **Ahead MediaScreen** and **DoorShow**.





Multiple design options Ready-made interior design lines

Navona

Functional and durable

Clarity and comfort in your car with this robust design line. Fresh colors, durable accessories, and the option of five different floors make Navona an excellent choice for residential applications. Stainless steel options are also available for the rear and side walls.


Times Square Modern and versatile

A contemporary look. Choose from warm or cool colors or combine to enhance contrast for more depth. Times Square adds distinctive features to any public, commercial or residential building.

Park Avenue Sophisticated and elegant

A touch of class. Wooden and textured laminates or back-painted glass walls for a rich, contemporary mode. Or a luxury feel with stainless steel in seven different finishes or decorative glass. Matched lighting completes Park Avenue's elegance.

Note: Specifications, options and colors are subject to change. All cars and options illustrated in this brochure are representative only. The samples shown may vary from the original in color and material.



Freedom of design Create the look and feel you like

Choose an elevator design that perfectly matches your building interior. Select from Schindler 3000's three décor lines and combine your choice with our range of operating panels, handrails, lighting, mirrors and other accessories. And for full custom designs, the Schindler 3000 bare car option allows you to add up to 30% of the car's rated load capacity for the materials and finishings of your choice.


Car operating panels and landing fixtures Outfit your elevator with style

Linea 100

Linea 100 offers functional design in stainless steel. The integrated white glass display comes with large, easily readable red LED dot matrix floor indicator. Push buttons have clear red illumination when a call is recognized.

Linea 100 Touch

The convenience of our typical user interface converted to a touch version. The stylish design is in resistant glass with light indication to signal all functions, and dot matrix displays with large, easily readable red LEDs.



Linea 300

An upmarket user interface to enhance your elevator's looks, with an intuitive, efficient design. The display is in black glass, with buttons positioned on elegant black stainless steel, or white glass display on typical stainless steel color finishing.

Barrier-free mobility

We offer a wide-ranging portfolio of special fixtures for passengers with reduced mobility. This includes easily identifiable large push-buttons with raised symbols (EN:81-70 norm) and Braille to help visually impaired and aged people in their orientation.





- 02 Car position & direction indicators
- 03 Landing operating panels

Mirrors Ensuring optimal appearance

Mirrors enhance the sense of space, depth and comfort in elevators. Schindler 3000 elevators can be fitted with a full-height or half-height safety-glass mirror on the side or rear wall of the car.

Side wall







Half height centered

Full height centered


Rear wall



Half height







Landing doors For a stylish entrance

How your elevator design immerses with your building can enhance your tenants' response to the overall décor design. We offer a full range of colors to help you unleash your building's full design potential.

Landing arrangements



Choose your optimal landing arrangements for simplex and multiplex installations, surface or wall mounting.



100	100	
	0	
	\leq	
	14	

Landing door color options

- 01Painted Pebble Grey02Painted Polar White03Painted Riga Grey04Painted Ruby Red05Painted Anthracite Grey
- 06 Stainless Steel Lucerne Brushed (441 + 304)
- 07 Stainless Steel Lasanne Linen (441 + 304)
- 08 Stainless Steel Polished Mirror (304)

Glass door frame options

- 06 Stainless Steel Lucerne Brushed (441)
- 07 Stainless Steel Lausanne Linen (304)
- 08 Stainless Steel Polished Mirror (304)



Handrails A wide choice of shapes and finishes

Handrails convey a feeling of security. Schindler stainless steel handrails are designed to blend with car interiors, shapes and textures, and can be mounted to the side and rear walls. Available in curved, straight, straight with curved ends, and revolving layouts.



Straight Stainless Steel Polished Mirror



Straight with rounded ends

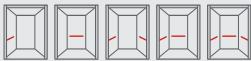
Curved Painted Riga Grey

you prefer:

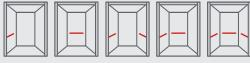
Choose the handrail shape

Customize your handrails

Handrails convey a feeling of security. Our handrails are designed to blend with car interiors, shapes and textures.



The handrails can be mounted in different combinations of side and rear walls, either only one handrail piece on the rear or side walls, two handrail pieces on the side walls or handrails on three walls. They can be connected straight or revolving.



01 Stainless Steel Polished Mirror Stainless Steel Lucerne Brushed 02

Straight, straight with rounded

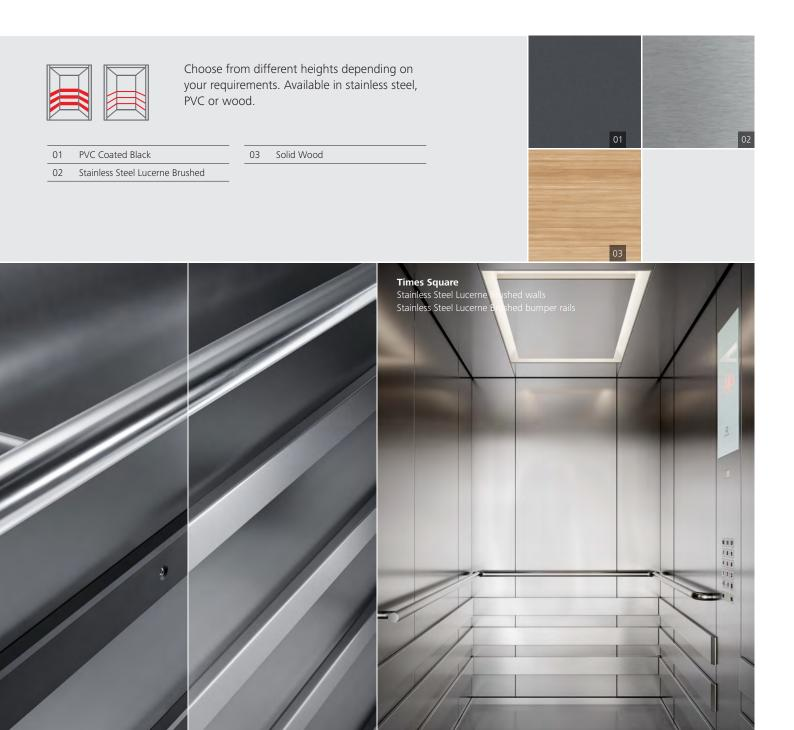
Painted Riga Grey 03

ends or curved



Bumper rails Preserving your car interior

Designed to protect your elevator car walls and prolong their sleek looks, Schindler's damage bumper rails are available in a variety of heights, and in stainless steel, PVC or wood.





Your professional and trusted partner Services to meet your specific needs

We partner with you to find the best mobility solution for your facility. From design through installation, and on through service, our professionals will be there throughout the life cycle of your building.

As your partner, we'll determine what you need and make sure you get it:

- We tailor a mobility solution to your needs. Whether sustainability or energy efficiency is your priority, we can tailor a mobility solution to your needs.
- We offer smart solutions for your equipment, your passengers and you.
 Experienced, personalized and always accessible.
- We provide a dense network of service stations and certified technicians in over 1000 branches worldwide.

For more information, please contact us:

Schindler Management Ltd. 13 Zugerstrasse, 6030 Ebikon, Switzerland www.schindler.com

This publication is for general informational purposes only and we reserve the right at any time to alter the services, product design and specifications. No statement contained in this publication shall be construed as a warranty or condition, expressed or implied, as to any service or product, its specifications, its fitness for any particular purpose, merchantability, quality or shall be interpreted as a term or condition of any service or purchase agreement for the products or services contained in this publication. Minor differences between printed and actual colors may exist.

