

Schindler Modernization with PORT Technology





Staying Ahead of the Game

Keep your buildings competitive with new technologies

In an increasingly sophisticated and tech-savvy environment, staying ahead often implies providing impeccable services powered by best-in-class technologies.

The good news? Any building can now compete – thanks to the PORT Technology.

Existing elevator systems can be upgraded – effortlessly – to the latest technologies and designs.

An immediate boost to performance and prestige

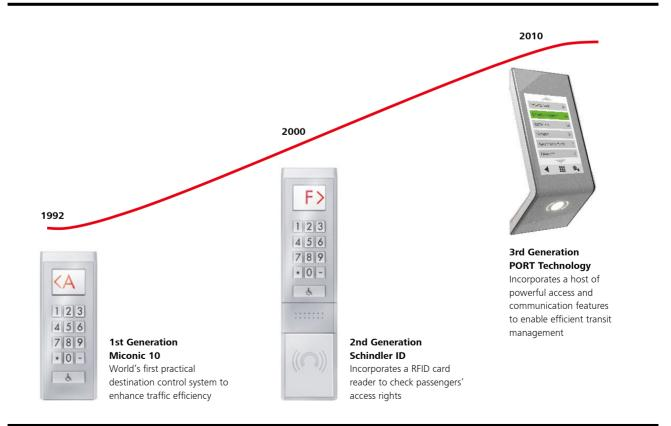
Noticeable crowds, long queues, noise and vibration, Access Control concerns: any such issue can be swiftly remedied in two simple steps.

First, secure an immediate boost in performance by unleashing the power of Schindler's PORT Technology.

Second, leverage on PORT's efficiency gains to proceed with upgrading other equipment, one elevator at a time.

This patented modernization process – PORT Overlay – will deliver a rejuvenated, state-of-the-art elevator system fitted with the most advanced destination control system, seamlessly and without disturbance to building occupants.

The evolution to transit management



The latest generation of destination control systems, the PORT technology has revolutionized the way people move through buildings smoothly and efficiently. Beyond its astute ability to optimize traffic performance, PORT addresses many demands of today's urban life, such as personalization services and enhanced access control features, with due consideration for modern design and aesthetics.

ing it

31-40

Introducing Personal Occupant Requirement Terminal (PORT)

User interface taken to an entirely new level

To provide seamless services to your tenants as they go about their business, it is essential to have a dependable method of communicating with them.

Schindler's revolutionary PORT Technology has made the science of moving people within a modern building smooth and highly efficient – and communication is the key.



Besides boosting traffic performance to unprecedented levels, PORT delivers a full range of control and communication functions accessible from a wide variety of locations.

Supporting these functions, PORT's hardware design is as reliable as it is elegant, and can be easily configured to suit the most innovative architectural designs.

Stunning. Sophisticated.

The PORT terminal is the face of the technology and your portal to communicate with building occupants.

Fully versatile, the PORT terminal can be wall mounted or installed as a freestanding pedestal.


As easy as 1,2,3

Using PORT is easy:

- 1. Choose your destination via the touch screen or swipe your RFID card.
- 2.Read you elevator car assignment.
- 3. Enter your assigned elevator and enjoy the ride.

A user swipes his personal access card at the touch screen PORT terminal. Within less than a second, PORT checks his admission rights and allocates the elevator that will take him to his destination in the most efficient fashion.







An unbeatable proposition Best-in-class technologies are within reach PORT Modernization



A boost to traffic performance

Schindler's PORT Technology continuously identifies the most efficient way to transport building occupants. The latest achievement of dedicated research stretching over 20 years, the 3rd generation PORT is the pinnacle of destination controls.

At its core, sophisticated algorithms run round the clock to ensure the optimal utilization of an elevator group. PORT eliminates chaotic elevator runs and random stops at numerous floors, and transports passengers swiftly and efficiently.

Enhanced Access Control

Access Control is a powerful feature of the PORT Technology. PORT helps your elevator system play a significant role in controlling access within your building while performing at peak efficiency.

User credentials can be verified by matching preprogrammed RFID cards with records kept in a secure central database. PORT terminals can be easily integrated with turnstiles.

Stylish touch-screen designs

There is a cutting-edge and sophisticated appeal to the PORT Technology. While its inner, ingenious workings speak of modern efficiency, the stylish ergonomics and contemporary look of its touch screen user interface, the PORT Terminal, never fail to impress.

Impeccable personalized services

PORT Technology proprietary software opens up a limitless universe of possibilities when it comes to personalized user experience.

Designed to address individual mobility needs, PORT has the power to create a distinctive experience adapted to the requirements of any particular passenger or situation, including passengers with disabilities or in need of express or exclusive transit.

PORT Distinctive Features

User Convenience	
Elevator assignment	With a simple swipe of a pre-programmed card, an elevator is automatically assigned. PORT makes possible an individualized experience, defined by specific user rights requirements, from simple access control to highly restricted use.
Personalized service	PORT helps to ensure every journey is customized according to the exact requirements of a user, such as more time to walk to the elevator or keep its doors open for a longer time, more space or the assignment of a specific elevator.
Visitor Management	
Visitor card management	PORT offers a simple and effective integrated solution to program visitor access within a building. Visitor will be able to obtain the access card quickly and efficiently from the concierge and return after use.

Touch Screen or Touch-less operation options

A card can be pre-programmed to automatically request a specific destination, depending on the originating floor.



RFID Card Access Where a passenger has access rights to only one specific floor, an elevator to that floor will be allocated as soon as his access card is presented.



Keypad At all times, a 10-digit keypad display can be summoned to enter a floor to which the user has access.




Pre-programmed display User simply need to select their destination floors on the touch screen for PORT to allocate an elevator.



Touch-less operation If a card is held continuously at the PORT terminal, each authorized destination will be highlighted in turn, until the user makes his choice by removing his card.

Access Control features

Seamless integration with turnstiles	To further enhance building access control, the PORT Technology can be seamlessly integrated with the turnstiles through a simple interface. Admission credentials are verified when users swipe their personal access cards at the PORT terminal.
Anti-pass back	A card cannot be used a second time if passed back across the turnstile by the original user.
Forward credentialing	Invalidates or limits a card's operations. If the card is not used correctly when required for access, the card could be invalidated the next time it is used. For example, if a user does not use his card to gain entry to a certain floor, he could be forbidden to access a different floor with his card with the exception of going back to the main lobby to reset the card.
Passenger movement report	The PORT Passenger Report consolidates accurate records of tenants and visitors flow throughout the building. This allows the building management to monitor and analyze movements for access control purposes.



Elegant Design



Mifare Classic, Mifare Ultra Light, Mifare 1K, Mifare 4K (all other cards have to be pre-qualified by our test service

center before used)

Standard card types

PORT 1.1 Wall-mount

Dimensions (WxHxD): 126.5 x 284 x 77 mm



Pearl White

Black Matt

PORT 1.2 Pedestal (Glass version)

Dimensions (WxHxD): 126.5 x 1247 x 77 mm



Dimensions (WxHxD): 126.5 x 284 x 77 mm



Pearl White

Black

PORT 4.2 Flush-mount (Glass version)

Dimensions (WxHxD): 154 x 606 x 21 mm





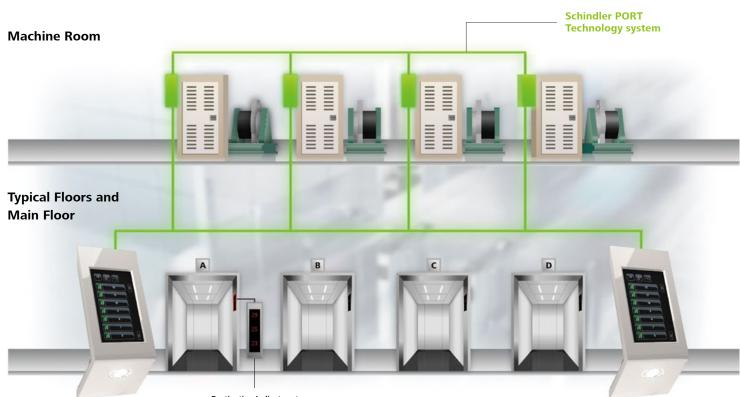
PORT Overlay Modernization Modernization made seamless and easy

With the vision that a modernization exercise should be carried out largely unnoticed by the building occupants, Schindler developed PORT Overlay Modernization.

This ingenious modernization methodology leverages on PORT's ability to instantly boost the overall traffic performance of an elevator group and allows individual cars to be taken out for upgrade and be added back to the group seamlessly. This process ensures the entire modernization is carried out with no disruption to service or inconvenience to the building occupants.

From day one, your elevator group can actually handle more traffic than ever before, even as individual cars are still being modernized.

PORT Overlay is compatible with most elevator control systems. The proven technology has been successfully deployed in many installations worldwide.



Destination Indicator at the door jam

How does it work?

As elevators are being upgraded one at a time, the current and the new elevator controllers will temporarily co-exist. PORT Overlay involves integrating both systems under one single control while modernization is carried out. Not only your elevator group can immediately start reaping most of the benefits of the PORT Technology, each individual elevator can also be upgraded without causing any inconvenience and can be seamlessly reintegrated upon completion.



Phase 1. Add PORT to your existing elevators.



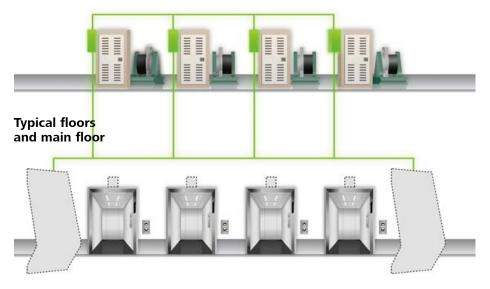
Step 1:

The PORT Technology system is connected to the existing elevator controllers.

Typical floors and main floor

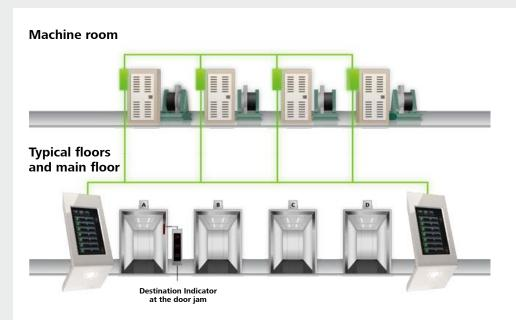


Machine room



Step 2:

- The entire PORT Technology fixtures, including wiring, PORT terminals and destination indicators, are installed but temporarily covered at this point in time.
- After informing the building occupants about the switch to PORT Technology, the existing in-car operating panels (COP) are covered and the PORT terminals uncovered.

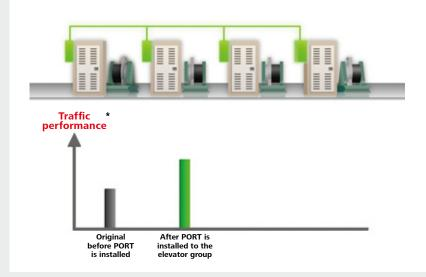


Step 3:

- Over a weekend, the overall elevator system is switched to PORT Technology, bringing an immediate improvement to traffic handling capacity.
- Building occupants start enjoying the features and functions of PORT Technology.

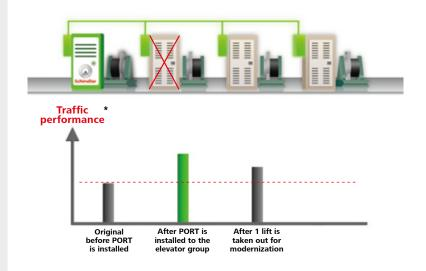
Phase 2. Phased modernization. Transform your elevators.

Many older elevator systems need more than an upgrade of their dispatch systems. For safety, reliability or aesthetic reasons, your building may be in need of a full modernization. This can now be accomplished seamlessly with a phased approach using Schindler's patented PORT Overlay Modernization technology.



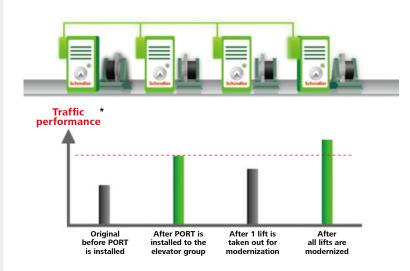
Step 4:

As the entire elevator group now runs on PORT Technology, the immediate boost to handling capacity allows individual elevators to be taken out of the group for modernization without significant impact to the overall elevator group performance.



Step 5:

- One elevator at a time is taken out for modernization, and re-integrated seamlessly back into the group when completed.
- The new Schindler controller will thus co-exist with the former controllers equipping other elevators.
- Thanks to PORT, the traffic performance during modernization may still be better than the original performance, even with one elevator taken out of the group.



Step 6:

- Old controllers are gradually upgraded, leading to further gains in performance
- After all controllers have been replaced, the elevator group can now deliver the highest levels of performance.

Office buildings

Enhanced building access control

HSBC Headquarter, Singapore

The building

HSBC Headquarter is a 21-story, prime office building located amidst the bustling hub of Singapore's CBD in Raffles Place. The building was completed in the 1980s and refurbished in 2007.

The modernization

6 passenger elevators were upgraded in 2012 with PORT technology to enhance efficiency and to ensure a higher level of access control.

Key Benefits:

- Enhanced building access control: Elevator calls can only be made with preprogrammed cards with access rights granted by the building management.
- Integration with turnstiles: PORT terminals are integrated with turnstiles to further enhance building access control. As user swipes his card at the turnstiles, the PORT terminal instantly displays the assigned elevator.

Modernization made seamless and easy

Jardine House, Hong Kong

The building

Completed in the 1970s, the 52-story Jardine House was one of Hong Kong's first skyscrapers. The Grade A office building houses the offices of many prominent corporations and the headquarter of Jardine Matheson.

The modernization

In 2008, the entire elevator system comprising 24 passenger lifts and 2 service lifts was first upgraded from conventional control to destination control.

In a second step, elevators were transformed by:

- Replacing former MG-Set drive systems with new eco-efficient and DC Power Factor 1 regenerative drives;
- Redecorating elevator cars and increasing car height;
- Upgrading door drives.

Key benefits:

- **Immediate performance increase:** The building immediately enjoyed the benefits brought by its new destination control system before the elevator modernization work started.
- Minimize disturbance to building tenants: The phased modernization of elevator cars made the entire process went largely unnoticed by the building occupants.



Hotels

Benefits of PORT for hotels

Enchanced traffic performance during peak hours. Exclusive guest experience. PORT avoids chaotic situation where guests need to rush to slot key cards into the card reader inside the elevator.

Enhanced access control. Elevator access is determined at the lift lobby, depending on pre-programed access rights.

Seamless one card access through integration with room key card registration system. Freedom of elevator lobby arrangement.

Bringing exclusive experience to guests

Hyatt Regency, New Orleans, USA

About the building

Opened in 1976, the 32-story hotel closed in 2005 due to hurricane damage. It reopened in 2011 following a major redesign and revitalization work including key technological additions designed to offer travelers ultra-modern comfort and style.

The modernization

In 2010, the PORT Technology was installed on 8 high rise passenger elevators.

Key benefits:

- Increased comfort: With elevator calls now made outside of the elevator with room key cards, guests no longer need to rush inside the elevator to slot their room key cards into the card reader and key in their destination floors.
- Seamless one card access: Each room key card is programmed to allow guests to make elevator calls.

Residential

Benefits of PORT for residential buildings

Enhanced building access control as elevator calls are made outside the elevator with pre-programmed access cards.

Exceptional personalized experience as PORT recognizes the unique requirements of each building occupant.

Convenient visitor management interface. Lavish modern touch screen design.

Exceptional personalized experience

500 Lake Shore Drive, Chicago, USA

About the building


The building is a prestigious 45-story high-rise residence with stunning glass façade and understated architecture design.


The modernization

In 2012, the PORT Technology was installed on 4 passenger elevators.

Key benefits:

- Elevator as "First line of defense": Elevator calls must be made outside the elevator with preprogrammed RFID tags, thus barring access to unauthorized visitors.
- Personalized service: The PORT Technology recognizes and responds to the individual needs of each occupant, such as sending a private elevator to pick up penthouse tenants.





Other selected modernization references



Disclaimer The specifications, options and colors expressed within this brochure are indicative only and are subject to change without notice. They are not intended to, and do not, constitute an offer on the part of the Jardine Schindler Group.

A Partnership Which takes you to the top

Please contact one of the following addresses

Brunei

Schindler Liftec Sdn. Bhd. Unit B8, 1st Floor, Kompleks Setia Kenangan Kg. Kiulap, Mukim Gadong Bandar Seri Begawan BE 1518 Negara Brunei Darussalam Telephone + 673 2 236 515 + 673 2 236 516 Fax + 673 2 236 470 info@bn.schindler.com

Cambodia

Jardine Schindler (Cambodia) Ltd. No.315, Monivong Blvd, 22nd Floor, Canadia Tower Phnom Penh, Kingdom of Cambodia Telephone + 855 23 431 013 Fax + 855 23 431 014 info@kh.schindler.com

Hong Kong

Schindler Lifts (Hong Kong) Ltd. 29th Floor, Devon House, Taikoo Place, 979 King's Road Quarry Bay, Hong Kong Telephone + 852 2516 8168 Fax + 852 2516 6026 info@hk.schindler.com

Indonesia

PT. Berca Schindler Lifts Menara Rajawali 2nd Floor, JI DR. Ide Anak Agung Gde Agung Lot 5.1 Kawasan Mega Kuningan 12950 Jakarta, Indonesia Telephone + 62 21 576 1476 Fax + 62 21 576 1844 info@id.schindler.com Website www.schindler.co.id

Macau

Jardine Schindler Lifts (Macao) Ltd. No. 398, Alameda Dr. Carlos D Assumpcao Edificio CNAC 9-andar-G & H, Macau Telephone + 853 2875 7953 Fax + 853 2883 7264 info@hk.schindler.com

Malaysia

Antah Schindler Sdn Bhd (3837-H) 8th Floor, Bangunan TH Uptown 3 No. 3 Jalan SS 21/39, Damansara Uptown 47400 Petaling Jaya, Selangor D Ehsan, Malaysia Telephone + 60 3 7725 1818 Fax + 60 3 7725 1181 info@my.schindler.com Website www.schindler.my

Myanmar

Myanmar Jardine Schindler Ltd. No 1/4, Parami Road, Hlaing Township Yangon, Myanmar Telephone + 95 1 654 855 + 95 1 654 356 Fax + 95 1 654 854

Philippines

Jardine Schindler Elevator Corporation 8th Floor, Pacific Star Building, Corner Sen. Gil Puyat Avenue and Makati Avenue, Makati City, Philippines Telephone + 63 2 811 5438 Fax + 63 2 843 1419 info@ph.schindler.com Website www.schindler.ph

Singapore

Schindler Lifts (Singapore) Pte. Ltd. 1 Kaki Bukit View No. 04-18/26, Techview Singapore 415941 Telephone + 65 6854 7888 Fax + 65 6846 2212 info@sg.schindler.com Website www.schindler.sg

Taiwan

Jardine Schindler Lifts Ltd. 9th Floor, 35 Kwang Fu South Road Taipei 105, Taiwan, R.O.C. Telephone + 886 2 2528 6626 Fax + 886 2 2528 6656 info@tw.schindler.com Website www.schindler.tw

Thailand

Jardine Schindler (Thai) Ltd. 20th Floor, Times Square Building, 246 Sukhumvit Road Klongtoey, Bangkok 10110, Thailand Telephone + 66 2 685 1600 Fax + 66 2 685 1601 info@th.schindler.com Website www.schindler.co.th

Vietnam

Schindler Vietnam Ltd. 8th Floor, President Place, 93 Nguyen Du Street Ben Nghe Ward, District 1, Ho Chi Minh City, Vietnam Telephone + 84 8 3521 4890 Fax + 84 8 3821 3382 info@vn.schindler.com Website www.schindler.vn

Or visit our website: www.jardineschindler.com

